
English To retrieve information.



Home learning focus:

In this lesson, we will be starting a new text called 'The Odyssey - Retold by Louie Stowell'. Today, we will be retrieving information from Chapter One.

Equipment needed: You will need a piece of paper and a pencil.

This lesson includes:

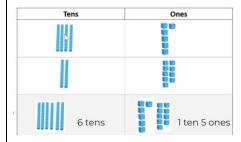
- Spelling quiz
- Reading Skill of the day.
- Read the text.
- Answer retrieval questions.
- Check and Edit

Please click on the link to access your learning: https://classroom.thenational.academy/lessons/ o-retrieve-information-76709f/

Monday

Maths

To apply addition strategies to solve equations



Home learning focus

In this lesson, you will be solving addition equations using different strateaies

Equipment needed: You will need a piece of paper and a pencil.

This lesson includes:

- Quiz to test your knowledge
- Star words
- Look at different strategies to solve addition equations
- Talk task
- Answer addition equations
- Independent task and review answers
- Final quiz to see what you have remembered

Please click on the link to access your learning:

https://classroom.thenational.academy/l essons/to-apply-addition-strategies-tosolve-equations/

PSCHE My lockdown feelings



Home learning focus:

In today's lesson, we will review our time capsule that we created last lesson. We will reflect on our lockdown experience and on how it has felt being away from school for so long. We will think about what we have enjoyed and create a feelings jar, filled with all of the things that have made us happy, which might help others feel better about their experience.

Equipment needed: You will need a piece of paper and a pencil.

This lesson includes:




- Ouiz
- Time Capsule.
- Reflect on staying at home.
- Story
- Feelings.
- Create a happiness iar.

Please click on the link to access your earning:

nttps://classroom.thenational.academy/less ons/my-lockdown-feelings-73d5ff/activities/1/

English To find the meaning of words.



Home learning focus Today, we will be finding the meaning of words from Chapter One of 'The Odyssey - Retold by Louie Stowell'.

Tuesday

Maths

To apply subtraction strategies to solve equations.

Tens	Ones
	E
II II	80
II .	
111	gu .
III III	
- 111	

Home learning focus:

In this lesson, you will be solving subtraction equations using different strategies.

Spanish



Home learning focus In this lesson, we will recap our previous learning then learn how to name different family members in Spanish.

Equipment needed: You will need a piece of paper, a pencil and colouring pencils.

This lesson includes:

Equipment needed: You will need a piece of paper and a pencil.

This lesson includes:

- Spelling quiz
- Reading Skill of the day.
- Read the text.
- Answer vocabulary questions.

Please click on the link to access your earning:

https://classroom.thenational.academy/l essons/to-find-the-meaning-of-words/

Equipment needed: You will need a piece of paper and a pencil.



This lesson includes:

- Quiz to test your knowledge
- Star words
- Look at different strategies to solve subtraction equations
- Talk task
- Answer subtraction equations
- Independent task and review answers
- Final quiz to see what you have remembered

Please click on the link to access your earning:

https://classroom.thenational.academy/l essons/to-apply-subtraction-strategiesto-solve-equations


- Recap previous learning.
- Learn vocabulary for family members.

Please click on the link to access your learning:

nttps://classroom.thenational.academ y/lessons/to-be-able-to-name-familymembers-in-spanish-b15891/

English

To identify powerful verbs and adverbs.



Home learning focus

In this lesson, we will be learning how to identify and use powerful verbs and adverbs. This will help us when it comes to writing our action scenes in Lesson 5.

This lesson includes:

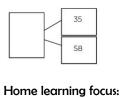
- Spellings
- Powerful verbs: define and identify.
- Powerful adverbs: define and identify.
- Powerful verbs and adverbs: practise.

Please click on the link to access your learning:

https://classroom.thenational.academy/l essons/to-identify-and-use-powerfulverbs-and-adverbs/

Wednesday <u>Maths</u>

To solve word problems.







In this lesson, you will be using your knowledge of calculation strategies to solve word problems.

Equipment needed: You will need a pencil and a piece of paper.



This lesson includes:

- Quiz
- Star Words.
- Look at word problems.
- Talk Task
- Answer word problems.
- Independent task and review answers.
- Final quiz to see what you have remembered.

Please click on the link to access your learning:

https://classroom.thenational.academy/l essons/solving-word-problems

Science What are the planets in our solar system?



Home learning focus In this lesson, we will be learning all about the different planets in our solar system. We will learn a fact about each planet and you'll hear a clever way of remembering the order of the planets.

Equipment needed:



This lesson includes:

- Start of lesson quiz.
- The universe
- The planets in the solar sustem.
- How can we remember the planets?
- End of lesson quiz.

Please click on the link to access vour learning:

https://classroom.thenational.acade my/lessons/what-are-the-planets-inour-solar-system

Thursday

English

To identify the key features of an action scene.

Maths Solving comparison word problems.


Sam and Jo are measuring some wood to build a bench. Sam has a plank of wood which measures 96 cm. Jo has a plank of wood measuring 21 cm.

How much longer is Sam's plank of wood than Jo's?



Art To investigate warm and cool





Home learning focus

Today, we will be identifying the key features of an action scene so that we are ready to write our own.

Equipment needed: You will need a piece of lined paper and a pencil.



This lesson includes:

- Spellings
- Key features of an action scene.
- Identify the features.
- Independently identify the features.

Please click on the link to access your learning.

https://classroom.thenational.academy/schedule-by-year/year-2/

Home learning focus:

In this lesson, you will be using your knowledge of calculation strategies to solve comparison word problems.

Equipment needed: You will need a piece of lined paper and a pencil.



This lesson includes:

- Quiz
- Star Words.
- Look at word problems.
- Talk Task
- Answer word problems.
- Independent task and review answers.
- Final quiz to see what you have remembered.

Please click on the link to access your learning.

https://classroom.thenational.academy/lessons/solving-comparison-word-problems

Home learning focus

In today's lesson, we will be focusing on how colours can be categorised into warm and cool. Warm colours help us think of warm and cosy things, while cool colours may remind us of fresh, calm and chilly things. We will create a piece of work inspired by Georgia O'Keeffe, who used warm and cool colours in her artwork.

Equipment needed: You will need a piece of paper, pencil, coloured pencils and a flower.










This lesson includes:

- Recap types of colours.
- Introduction to today's artist.
- Warm and cool colours
- Instructions for the task.
- Review of artwork.

Please click on the link to access your learning.

https://classroom.thenational.acade my/lessons/to-investigate-warmand-cool-colours-04a169

<u>English</u> To write an action scene.



Home learning focus. It is finally time to write our own action scenes! We will be writing an action scene all about Odysseus in the storm.

Equipment needed: You will need a piece of lined paper and a pencil.



This lesson includes:

- Spellings guiz
- Features of an action scene.
- Star Words
- Writing.

Friday Maths Adding two digit numbers using the column method

	1	4		5	2		5	4
+	2	3	+	4	1	+	4	5
	3	7		9	3		9	9

Home learning focus
In this lesson, you will be learning how
to use the column method to add
numbers.

Equipment you will need: You will need a piece of paper and a pencil.

This lesson includes:

- Quiz
- Star words.
- Look at partitioning and pictorial methods.
- Talk Task.
- Use column method with dienes and written numbers.
- Independent Task and review answers.
- Final quiz.

Please click on the link to access your learning:

Activity Club - Cooking To make nachos and salsa.



Home learning focus. In this session, Jack will be teaching us how to cook tasty homemade nachos & salsa for lunch.

Equipment you will need:

Today we are making 'Homemade Nachos & Salsa'

Ingredients: 4
mini plain tortilla wraps
Olive oil
I teaspoon smoked paprika
2 spring onions
80g cherry tomatoes
A few sprigs of chives
½ an avocado
½ a lime
50g Cheddar cheese
2 tablespoons soured cream

Equipment:
Chopping board
Knife
Mixing bowl 3
Large non-stick baking tr Spatula Grater
Tablespoon 2

This lesson includes:

- Ouiz
- Cook with Jack.

Please click on the link to access your learning:

https://classroom.thenational.academy/lessons/to-write-an-action-scene-e872da/

https://classroom.thenational.academy/lessons/adding-two-2-digit-numbers-using-the-column-method

Please click on the link to access your learning:

https://classroom.thenational.acade my/lessons/homemade-nachos-andsalsa-all/activities/1

If you are unable to make this recipe – maybe you could do some other cooking with your adult and write about what you made.

Other fun activities for the week...

Design a dragon

https://content.twinkl.co.uk/resource/88/b6/t2-par-67-design-a-dragon-activity-sheetver 2.pdf? token =exp=1592389688-acl=%2Fresource%2F88%2Fb6%2Ft2-par-67-design-a-dragon-activity-sheetver 2.pdf%2A-hmac=6077df5871befd33a6863c7758e68a45f2ace4e069be3d47fb2301143be5ad9e

Name of Dragon:



Pigeon Impossible

https://www.youtube.com/watch?v=jEjUAnPc2VA

Watch the video Pigeon Impossible. We use this a lot in Year 2 at the beginning of Term 6. Discuss what is happening in the story. What is the man doing? What is the pigeon doing?

Design a Rocket

Can you design your own space rocket? Will it have special features? What colours will it have on it? Can you add labels to your picture?

Reading Challenge

How many books can you read in a week?

Email your teacher on Friday with the number of books you have read this week and find out if you were the class winner!



Baking star biscuits



Ingredients

100g butter

50g caster sugar

175g plain flour

A few drops of vanilla extract

Equipment

Bowl

Spoon

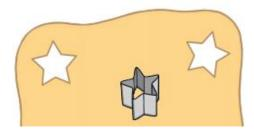
Rolling pin

Star cookie cutter

Baking tray

Method

- 1. Preheat the oven to 150°C.
- Add butter and sugar in a bowl and mix well until light and fluffy.
- Add the vanilla, mix, then add the flour and mix well.
- Roll out to about 5mm thick. Cut into star shapes.
- 5. Bake for 25 minutes or until golden brown.



Lockdown feelings

What have you enjoyed about the lockdown time? Can you write about it or draw a picture? Why have you enjoyed it?



Email your teacher ...



Let us know how you have been getting on at home. It will brighten up our day and put a smile on our face. If you can, attach a photo to show us what you have been doing too! We'd love to see what you've been learning about.

Our emails are:

2A@garlinge.kent.sch.uk 2D@garlinge.kent.sch.uk 2C@garlinge.kent.sch.uk 2D@garlinge.kent.sch.uk